

# IMPCA METHANOL REFERENCE SPECIFICATIONS

Version 9 10 JUN 2021

a.i.s.b.l. International Methanol Producers & Consumers Association i.v.z.w. Avenue de Tervueren 270 Tervurenlaan - 1150 Brussels - Belgium Phone: +32 (0)2 741 86 64– e-mail: info@impca.be – <u>www.impca.be</u> - VAT: BE 0434211194

## **IMPCA REFERENCE SPECIFICATIONS**

	TEST		METHOD	LIMITS
1	Appearance		IMPCA 003	Clear and free from suspended matter
2	Purity on dry basis	% W/W	IMPCA 001	Min 99.85
3	Acetone	mg/kg	IMPCA 001	Max 30
4	Ethanol	mg/kg	IMPCA 001	Max 50
5	Colour	Pt-Co	ASTM D 1209 ASTM D 5386	Max 5
6	Water	% W/W	ASTM E 1064	Max 0.100
7	Distillation Range at 760 mm Hg	°C	ASTM D 1078	Max 1.0
8	Specific Gravity 20°C/20°C		ASTM D 4052	0.7910-0.7930
9	Potassium Permanganate Time test at 15°C	minutes	ASTM D 1363	Min 60
10	Chloride as Cl- Note 3, page 3	mg/kg	IMPCA 002	Max 0.5
11	Sulfur Note 1, page 3	mg/kg	ASTM D 3961 ASTM D 5453	Max 0.5
12	Water miscibility		ASTM D 1722	Pass test
13	Carbonizables	Pt-Co	ASTM E 346	Max 30
14	Acidity as Acetic Acid	mg/kg	ASTM D 1613	Max 30
15	Iron in solution	mg/kg	ASTM E 394	Max 0.10
16	Non Volatile Matter	mg/1000ml	ASTM D 1353	Max 8
17	TMA Note 2, page 3		optional (see notes for recommended methods)	
18	Aromatics Note 2, page 3		optional (see no	tes for recommended methods)

Unless specified otherwise, the latest version of the method should be used.

#### Notes:

#### 1. Sulfur

Whilst the scope of ASTM D 5453 is stated to be for various fuels containing 1.0 to 8000 mg/kg total sulfur, IMPCA consider this method to be suitable for the determination of total sulfur in methanol provided that the laboratory performing the analysis has demonstrated that it can achieve a Limit of Detection < 0.5 mg/kg with the apparatus available to it.

#### 2. TMA and Aromatics

In case some specific consumers or producers wish to have more specific information on **TMA** (which can be considered as an impurity generating bad smell) and/or **Aromatics** (in case the previous cargos have been Aromatics).

IMPCA recommends to use the following methods:

ТМА	TMA test	ASTM E 346
Aromatics	UV test	IMPCA 004

#### 3. Origin of contaminants

With method IMPCA 001, it is possible to determine the concentration of several impurities. The origin of Ethanol, iso-Propanol, iso-Butanol, Acetone, Methylacetate, MTBE and MEK is primarily from production. The origin of Benzene, Toluene, Ethylbenzene, o-Xylene, m-Xylene and p-Xylene is mainly transport and storage.

With IMPCA 002, it is possible to analyse Methanol on Chloride concentration. The origin of this Chloride is most likely seawater.

#### PURITY AND IMPURITIES OF METHANOL

#### 1. Scope

This method describes a procedure for the determination of the purity and impurities (e.g. acetone, ethanol, BTEX) of Methanol.

#### 2. Warning

See Material Safety Data Sheet of Methanol.

#### 3. Method summary

Internal standard is added to the sample and subsequently the major impurities are identified and quantified by GC/FID. The impurities and purity on dry basis are calculated.

#### 4. Apparatus

- 4.1 Gaschromatograph with FID detector
- 4.2 GLC column (DB 1 60 m x 0.32 mm ID and 5.0 μm film thickness or equivalent).
- 4.3 Volumetric flask 100 mL.
- 4.4 Micropipette of 10 μL.

#### 5. Chemicals (minimum purity of 99%)

- 5.1 sec-Butanol (= 2-Butanol), internal standard
- 5.2 Ethanol
- 5.3 iso-Propanol (= 2-Propanol)
- 5.4 iso-Butanol (= 2-Methyl-1-propanol)
- 5.5 Acetone
- 5.6 Methylacetate
- 5.7 MTBE (methyl tertiary butyl ether)
- 5.8 MEK (methyl ethyl ketone)
- 5.9 Benzene
- 5.10 Toluene
- 5.11 Ethylbenzene
- 5.12 Ortho-xylene
- 5.13 Meta-xylene
- 5.14 Para-xylene

#### 6. Procedure (Typical gas chromatographic conditions)

6.1 Prepare the gas chromatograph as described in the manual and use the correct settings: Injection temperature: 275 °C.

Detection temperature: 275 °C.

Oven temperature: start 5 min. @ 50 °C; rise 5 °C/min. to final temp 1 = 100 °C (hold 0 min.); rise 10 °C/min. to final temp 2 = 250 °C (hold 4 min.). Carrier gas: Helium, Nitrogen or Hydrogen

Split: 50 mL/min.

Column pressure: approx. 100 kPa (Helium), 80 kPA (Nitrogen), 45 kPa (Hydrogen)

Injection volume: 1 µL

6.2 When the method is first set-up or has not been used for a long period, determine the response factors for all impurities (see section 5) for 2 concentration levels (e.g. 5 mg/kg and 100 mg/kg), relative to sec-Butanol present at a concentration of 10 μL per 100 mL. The difference between the response factors determined at both levels should not exceed 10%.

The average response factors are used for the quantification of the individual impurities.

- 6.3 Transfer approx. 80 mL of sample to a 100 mL volumetric flask
- 6.4 Add 10 μl of sec-Butanol [5.1] as internal standard and fill up to the mark with sample and homogenize.
- 6.5 Run the mixture under the GC conditions as described in paragraph 6.1.

#### 7. Calculation

Calculate the contents of the impurities in mg/kg by the internal standard method as follows:

Component X, mg/kg =  $\frac{\text{Area(component in mixture)}}{\text{Area(istd in mixture)}} \times \text{RF} \times \text{conc.(istd mixture)}$ 

where

RF = response factor for the component relative to sec-Butanol conc.(istd in mixture) = concentration of sec-Butanol in mg/kg.

For unknown impurities (impurities not present in section 5) use RF 1.00 for calculations.

When already some sec-Butanol is present in the original sample, a correction in the internal standard concentration has to be made.

Calculate the purity on dry basis in %W/W as follows:

Purity on dry basis, % W/W = 100% 
$$\frac{\text{sum of all impurities, mg/kg}}{10,000}$$

Note that one should not subtract the water content.

#### 8. Report

The content of impurities should be reported in mg/kg and rounded to the nearest whole mg/kg.

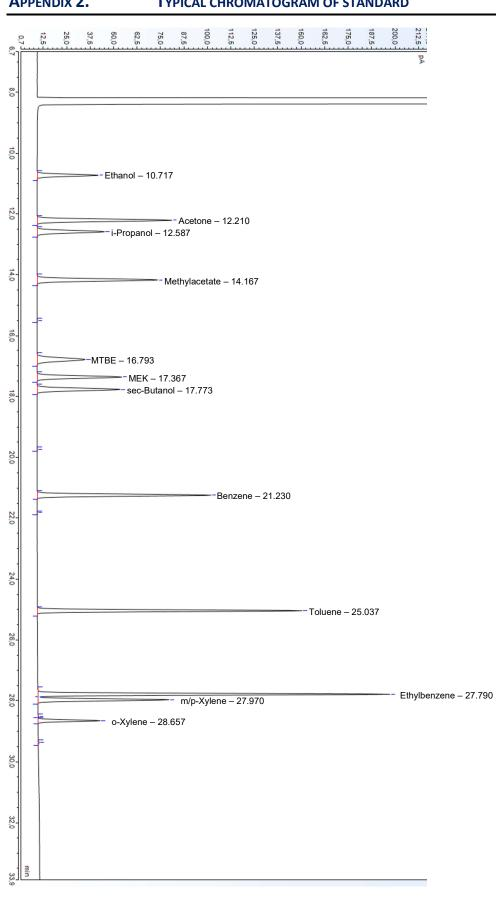
The lower limit of the determination of the ethanol content and other impurities is 5 mg/kg.

The purity on dry basis should be reported in %W/W and rounded to 0.01 %W/W.

#### 9. Precision

The precision of this determination is yet unknown.

APPENDIX 1	Typical Settings IMPCA 001		
GC	Agilent 6890, Split/Splitless Injector / FID-Detector		
Column	HP-1 60 x 0,32 D <sub>f</sub> : 5.0 μm		
Injection volume	1 μL (autosampler)		
Run time	34 min.		
Internal Standard	sec-Butanol, 10 μL in 100 mL		
<b>Oven</b> Initial Temp Initial Hold Rise 1 Final. temp 1 Hold Rise 2 Final. Temp 2 Final Hold	50 °C 5 min. 5 °C/min. 100°C 0 min. 10 °C/min. 250 °C 4 min.		
Injection	275 °C		
Detection	275 °C		
Carrier gas	Helium (100 kPa), Nitrogen (80 kPa) or Hydrogen (45 kPa)		
Split	50 mL/min		



#### **APPENDIX 2. TYPICAL CHROMATOGRAM OF STANDARD**

#### **CHLORIDE IN METHANOL**

#### 1. Scope

This method describes a procedure for the determination of *anorganic* chloride in methanol in the range of 0.25 mg/kg to 10 mg/kg.

#### 2. Warning

See Material Safety Data Sheets of Methanol, Glacial Acetic Acid and Silver Nitrate.

#### 3. Method summary

A weighed amount of sample is dissolved in a known volume of titration solvent containing already some chloride. The mixture is potentiometrically titrated with standard alcoholic silver nitrate.

The determination is carried out in duplicate. Quality criteria for the blank determination, the difference of the duplicate analysis results and the QC sample have to be met.

#### 4. Apparatus

- 4.1 Titroprocessor Metrohm, model 670, equipped with a combi Ag/AgCl electrode or equivalent instrument.
- 4.2 Volumetric flask 1000 mL.
- 4.3 Pipettes of 10 mL and 100 mL.
- 4.4 PTFE coated stirring bar.

#### 5. Chemicals

5.1 <u>Titration solvent</u>

Mix 850 mL acetone, 150 mL glacial acetic acid and 10 mL of 1 mmol/L hydrochloric acid. Note: Ensure that sufficient titration solvent is prepared to test each series of samples and blanks.

- 5.2 <u>Silver nitrate stock solution</u> Standard solution, 0.1 N in water. Prepare, store and standardize according to ASTM E200.
- 5.3 <u>Alcoholic silver nitrate solution</u> Standard solution, 0.001 N in isopropanol. Pipette 10.00 mL of standard 0.1 N silver nitrate (5.2) into a 1000 mL volumetric flask, make up to the mark with isopropanol and homogenize.
- 5.4 Quality control sample with a chloride concentration of 0.3 1.0 mg/L.

#### 6. Procedure

- 6.1 Perform the analysis in duplicate.
- 6.2 Prepare the titroprocessor and electrodes as described in the manual.
- 6.3 Weigh 50 g sample to the nearest 0.1 g (= m gram) into the titration vessel. Pipette 100 mL of titration solvent (5.1) into the titration vessel and add a PTFE coated stirring bar.
- 6.4 Place the titration vessel on the magnetic stirrer of the titroprocessor and immerse the electrode in the sample solution. Immerse the tip of the burette below the surface of the

liquid and adjust the magnetic stirrer to produce vigorous stirring without splattering. Ensure that the sample is completely dissolved.

- 6.5 Titrate the sample with 0.001 N alcoholic silver nitrate (5.3) according to the manual of the titroprocessor.
- 6.6 For each series of sample determinations, carry out 2 blank determinations, following the procedure described in 6.3 6.5, but omitting the sample. The blank titration *volumes* should not differ by more than 0.02 mL.
- 6.7 For each series of sample determinations, determine the chloride content of a QC sample (5.4), following the procedure described in 6.3 6.5. The results of the QC sample must be 0.8 1.2 times the theoretical value.

#### 7. Calculation

Calculate the chloride content in mg/kg for each single determination as follows:

Chloride, mg/kg = 
$$\frac{(V_1 - V_2) \times C \times 35.5 \times 1000}{m \times 100}$$

where

- V<sub>1</sub> = volume in mL of alcoholic silver nitrate (5.3) used for sample titration.
- V<sub>2</sub> = average volumes in mL of alcoholic silver nitrate (5.3) used for the two blank titrations
- C = titer, in mol/L, of the standardized aqueous silver nitrate stock solution (5.2).

m = sample weight in g.

The average of the two duplicate determinations is calculated as final result.

#### 8. Report

The chloride content should be reported in mg/kg and rounded to the nearest 0.1 mg/kg. The lower limit of this determination is 0.25 mg/kg.

#### 9. Precision

The difference between successive test results, obtained by the same operator using the same apparatus on identical test material, exceeds 0.03 mg/kg only in 1 case in 20. Differences greater than this should be considered suspect.

The difference between two single and independent test results, obtained by different operators working in different laboratories on identical test material, exceeds 0.3 mg/kg only 1 case in 20. Differences greater than this should be considered suspect.

#### **APPEARANCE OF METHANOL**

#### 1. Scope

This method is for the uniform description of the appearance of methanol by visual inspection.

#### 2. Warning

See Material Safety Data Sheets of Methanol.

#### 3. Method summary

A sample, in a clean, clear and colourless glass bottle is inspected for the presence of visual contamination.

#### 4. Apparatus

4.1 A clean 500 mL or 1 L clear and colourless glass bottle.

#### 5. Chemicals

None.

#### 6. Procedure

- 6.1 All samples should be drawn in 500 mL or 1 L clear glass bottles.
- 6.2 Swirl the sample (do not shake to avoid introduction of air bubbles) and examine through the side of the bottle (not from top to bottom) for the presence of contamination by suspension, sediments, oil, surface contamination and turbidity.

#### 7. Calculation

None.

#### 8. Report

The liquid should be clear and free from suspended matter. Report one of the following options:

- Clear and free from suspended matter.
- Clear and particles (type and estimated amount); types may be rust, floating particles, black particles, fibers, etc.
- Hazy

#### 9. Precision

The result of this test is not numerical, so precision limits are not applicable.

#### 1. Scope

This method describes a procedure for the determination of the transmittance of methanol at wavelengths in the region 220 to 350 nm. The results provide a measure of impurities in a sample with respect to ultraviolet absorbing compounds like aromatics. The lower limit of determination is 1 - 10 mg/kg, depending on the impurity present and the UV spectrophotometer used.

#### 2. Warning

See Material Safety Data Sheets of Methanol, Benzene, Toluene, Phenol and Styrene.

#### 3. Method summary

This method describes a procedure for the determination of ultraviolet absorbing contaminations in methanol by using a double beam UV spectrophotometer in the range of 190 - 350 nm and demineralised water as reference.

When no UV absorbing contaminants are present the UV-curve will be smooth. When one or more aromatic compounds are present, one or more peaks are observed in the range 190 - 350 nm.

#### 4. Apparatus

4.1 Ultraviolet Spectrophotometer, double beam, suitable for measurement at wavelengths in the region 190 to 350 nm, having a spectral bandwidth of 2.0 nm or less at 220 nm, wavelength accuracy ± 0.5 nm or less at 220 nm, wavelength repeatability 0.3 nm or less at 220 nm and a photometric accuracy of ± 0.5 % T or less, in the transmittance region above 50 % T. Stray light shall be less than 0.1 % at 220 nm. The apparatus should be sensitive enough to detect the concentrations of aromatic

compounds as given in appendix 2.

4.2 Matched quartz cuvettes with pathlengths of 50 mm  $\pm$  0.1 mm.

#### 5. **Reagents and Materials**

- 5.1 Demineralised water
- 5.2 Reference sample of high purity methanol (aromatic contaminants < 1 mg/kg)
- 5.3 Pure aromatic compounds (e.g. benzene, toluene, styrene, phenol, ethylbenzene, cumene, xylenes)
- 5.4 Holmium Oxide Wavelength Calibration Filter (the standard reference material SRM 2034, available from NIST is suitable)
- 5.5 Standard Absorbance Solution Prepare freshly a solution of 10.0 mg/kg toluene in the highest

available quality Methanol (Also the standard reference material SRM 2031, available from NIST is

suitable. In addition, SRM 935a may be used)

#### 6. Calibration / Quality Control

6.1 Check the wavelength calibration with the Holmium oxide filter [5.4].

- 6.2 Check the photometric accuracy with a suitable standard solution [5.5] using procedure [7].
- 6.3. Record the measured absorbances of the standard solution [5.5] on control charts. Measure the standard solution each time a test sample(s) is tested, using the same calibration procedure as applied for the sample. If the measured value exceeds the action limit of the control chart, take appropriate action before proceeding with sample tests.

#### 7. Measurement Procedure

- 7.1 Adjust the spectrophotometer to the optimum instrument settings, selecting the slit width to give a spectral bandwidth of 2.0 nm or less. A spectral bandwidth of 2.0 nm is preferred as lower bandwidths increase the noise level of the spectral data.
- 7.2 Fill two 50-mm matched cuvettes [4.2] with water [5.1]. Make sure the cell windows are clear and the water is free of bubbles. Place the cuvettes in the cell compartment of the spectrophotometer, noting the direction of the cells inside the cell holder, and record the absorption spectrum between 190nm and 350nm. With properly matched cuvettes, the maximum absorbance should be less than 0.01 absorbance units.
- 7.3 Rinse the sample cuvette with sample. Fill the cuvette with sample. Avoid producing bubbles in the sample.
- 7.4 Place the cuvette in the spectrophotometer. Adjust the Y-scale (absorption) so that Y-max equals 0.4 absorbance units and record the absorption spectrum between 190 nm and 350 nm. Optionally, measure and record the absorbances at 220, 250, 268.5 and 300 nm.
- 7.5 Print the obtained curve on an A4 or Legal size paper. The scale of the X-axis should be between 190 and 350 nm. The scale of the Y-axis should be between 0 (or -0.05) and 0.4A.
- 7.6 Compare the curve with the reference methanol scans (e.g. the scan shown in Appendix 1)
- 7.7 When the scan is smooth and closely resembling the scan of the blank methanol (appendix 1), the tested methanol is free of aromatic compounds and 'pass' can be reported. The curve obtained should contain no clearly defined peaks or shoulders.
- 7.8 When the scan is **not** smooth and/or **not** closely resembling the scan of the blank methanol (appendix 1), but more like one of the scans in appendix 2, the tested methanol is containing some aromatic compound(s) and 'fail' must be reported.

#### 8. Calculation

Not applicable as the absorbances are used without further calculation and the result of the UV-scan is merely qualitative.

#### 9. Report

The result of the UV-scan is qualitative and must be reported as pass or fail only. As a source of supporting evidence for the pass or fail result, optionally report the measured absorbance rounded as X.XXX at 220, 250, 268.5, and 300 nm.

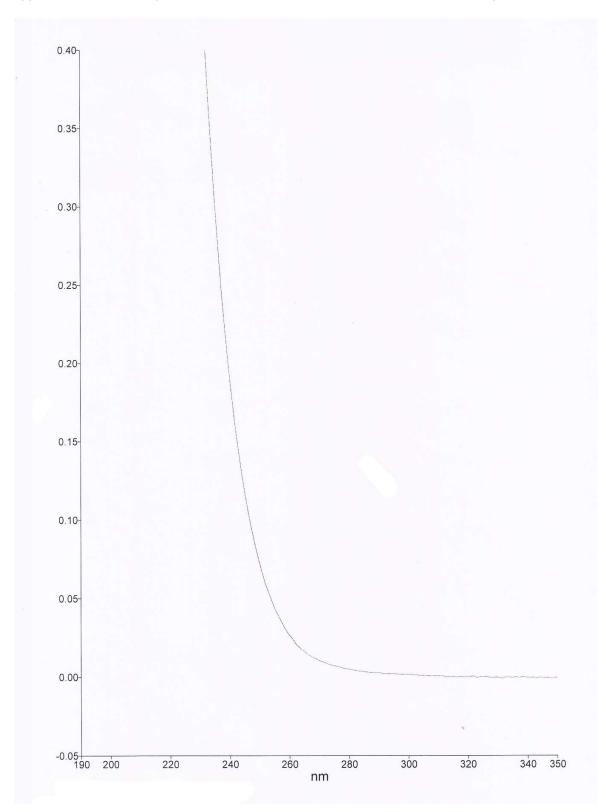
#### 10. Precision

The reproducibility estimate of this determination is based on the results of study iis06C07. In this inter-laboratory study, three samples with different toluene concentrations (0, 10 and 50 mg/kg) were tested by 11 different laboratories and a summary of the findings is provided in the following table. Note that this is considered to be a qualitative method and the data table is provided for information only.

Wavelength	Absorbance range	Standard deviation	Degrees of freedom	95% limit
nm	abs	%		%
220	1.4 - 2.0	10.3	10	28.7
250	0.41 - 0.64	3.6	10	10.1
268.5	0.11 - 0.44	9.7	10	27.1
300	0-0.01	53.5	10	150

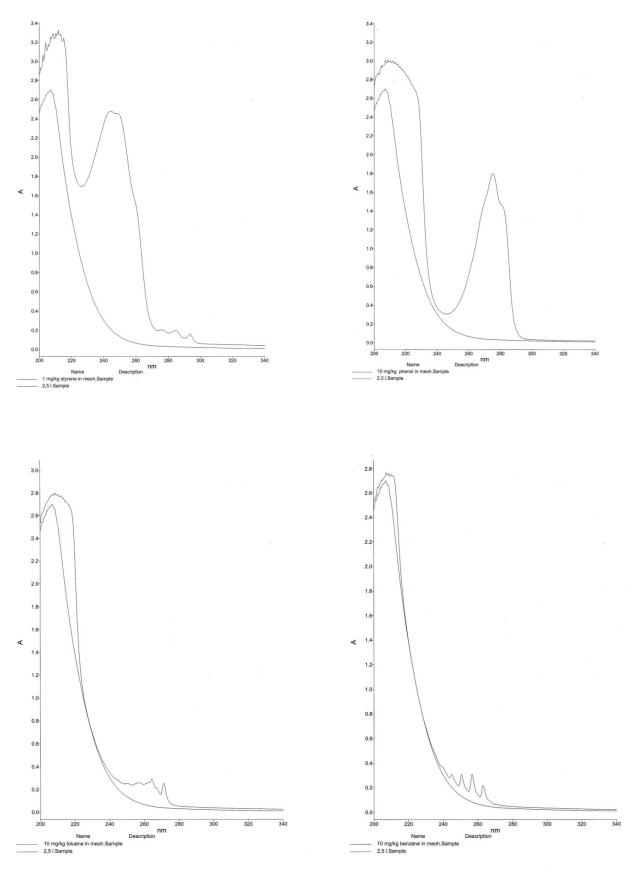
#### Appendices

- 1. UV-scan of pure Methanol without contamination with Aromatic compounds
- UV-scans of pure Methanol without contamination with several Aromatic compounds:
   A) 1 mg/kg Styrene in Methanol
  - B) 10 mg/kg Phenol in Methanol
  - C) 10 mg/kg Toluene in Methanol
  - D) 10 mg/kg Benzene in Methanol



Appendix 1 - UV-scan of pure Methanol without contamination with Aromatic compounds

Appendix 2 - UV-scans of Methanol contaminated with several Aromatic compounds





### **OVERVIEW OF CHANGES COMPARED TO VERSION 8**

**Page 2**: Several descriptions have been aligned to the official wording of the respective methods. Line 1: Limit changed from 'Clear and free *of* suspended matter' to 'Clear and free *from* suspended matter'

Line 11: Description changed from 'Sulphur' to 'Sulfur'

Line 12: Description changed from 'Hydrocarbons' to 'Water miscibility'

Line 13: Description changed from 'Carbonisable Substances' to 'Carbonizables'

General: The version number of the respective methods is omitted. Instead it is stated that 'Unless specified otherwise, the latest version of the method should be used.'

Page 2: Distillation limit has been changed from 'Max 1.0 to include 64.6° +/- 0.1°' to 'Max 1.0'.
Page 2: Method ASTM D 5386 has been added as alternative for the color determination.
Page 3: A note has been added regarding the origin of the possible contaminants.

#### Method IMPCA 001

The example chromatogram has been renewed. Version changed to IMPCA 001-<u>21</u>.